# Infrared light emitting diode, side-view type SIM-22ST

The SIM-22ST is a GaAs infrared light emitting diode housed in side emission. High output with φ1.5 lens.

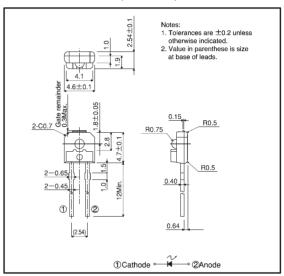
## Applications

Light source for sensors

### Features

- 1) Compact package  $(4.7 \times 4.6 \text{ mm})$  with lens.
- 2) High efficiency, high output.
- 3) Emission spectrum well suited to silicon detectors  $(\lambda_P = 950 \text{ nm}).$
- 4) Good current-optical output linearity.
- 5) Long life, high reliability.

# External dimensions (Units: mm)



# ●Absolute maximum ratings (Ta = 25°C)

Parameter	Symbol	Limits	Unit
Forward current	l <sub>F</sub>	50	mA
Reverse voltage	VR	5	٧
Power dissipation	P□	80	mW
Pulse forward current	<b>I</b> FP*	1.0	Α
Operating temperature	Topr	-25~ <del>+</del> 85	ث ا
Storage temperature	Tstg	-30~+100	°C

<sup>\*</sup> Pulse width=0.1 msec, duty ratio 1%

Sensors SIM-22ST

# ●Electrical and optical characteristics (Ta = 25°C)

Parameter	Symbol	Min.	Тур.	Max.	Unit	Conditions
Emitting strength I	lεΙ	_	0.8	_	mW/sr	I=10mA
Emitting strength II	lεII	0.5	1.3	2.08	mA	I==10mA*
Forward voltage	VF	_	1.3	1.6	٧	I==50mA
Reverse current	la	_	_	10	μΑ	V <sub>R</sub> =5V
Peak light emitting wavelength	λР	_	950	_	nm	I=10mA
Spectral line half width	Δλ	_	40	_	nm	I==20mA
Half-viewing angle	θ 1/2	_	±30	_	deg	I==50mA
Response time	tr • tf	_	1	_	μs	I==50mA
Cut-off frequency	fc	_	1.0	_	MHz	I==50mA

<sup>\*</sup> According to our measurement procedures.

### Electrical and optical characteristic curves

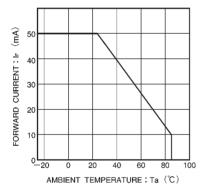


Fig.1 Forward current falloff

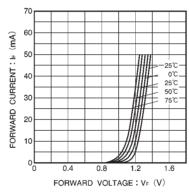


Fig.2 Forward current vs. forward voltage

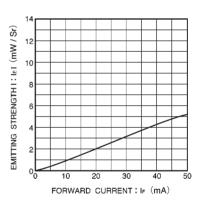


Fig.3 Emitting strength I vs. forward current

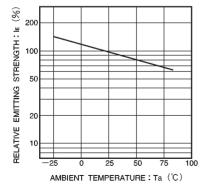


Fig.4 Relative emitting strength vs. ambient temperature

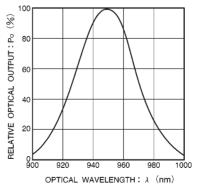


Fig.5 Wavelength

Sensors SIM-22ST

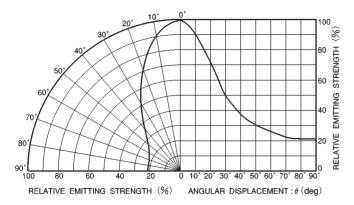


Fig. 6 Directional pattern