Infrared light emitting diode, side-view type sim-20st

The SIM-20ST is a GaAs infrared light emitting diode with a side-facing detector. High output with \$\phi\$1.85 lens.

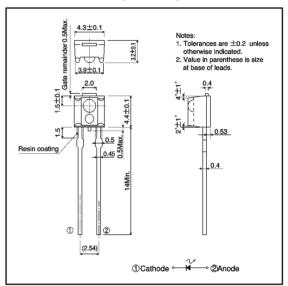
Applications

Light source for sensors

Features

- 1) Compact package (4.4 \times 4.3 mm) with lens.
- 2) High efficiency, high output $P_0 = 7 \text{ mW}$ (IF = 50 mA).
- 3) Emission spectrum well suited to silicon detectors $(\lambda_P = 950 \text{ nm}).$
- 4) Good current-optical output linearity.
- 5) Long life, high reliability.

External dimensions (Units: mm)



● Absolute maximum ratings (Ta = 25°C)

Parameter	Symbol	Limits	Unit
Forward current	lF	50	mA
Reverse voltage	VR	5	V
Power dissipation	Po	80	mW
Pulse forward current	I _{FP} *	1.0	Α
Operating temperature	Topr	-25~ + 85	°C
Storage temperature	Tstg	−30~+100	င

^{*} Pulse width=0.1 msec, duty ratio 1%

Sensors SIM-20ST

●Electrical and optical characteristics (Ta = 25°C)

Parameter	Symbol	Min.	Тур.	Max.	Unit	Conditions
Emitting strength	lE	_	7.5	_	mW/sr	I==50mA
Forward voltage	VF	_	1.3	1.6	٧	I==50mA
Reverse current	lR	_	_	10	μΑ	V _R =3V
Peak light emitting wavelength	λР	_	950	_	nm	I==50mA
Spectral line half width	Δλ	_	40	_	nm	I==50mA
Half-viewing angle	θ 1/2	_	±15	_	deg	I==50mA
Response time	tr • tf	_	1.0	_	μs	I==50mA
Cut-off frequency	fc	_	1.0	_	MHz	I==50mA

Electrical and optical characteristic curves

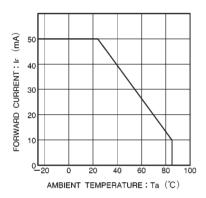


Fig.1 Forward current falloff

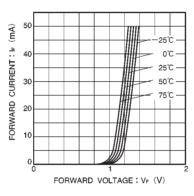


Fig.2 Forward current vs. forward voltage

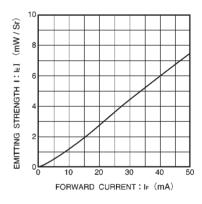


Fig.3 Emitting strength vs. forward current

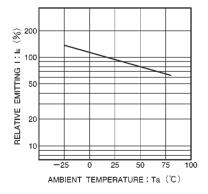


Fig. 4 Relative emitting strength vs. ambient temperature

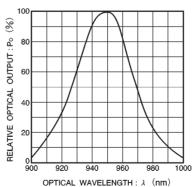


Fig.5 Wavelength

Sensors SIM-20ST

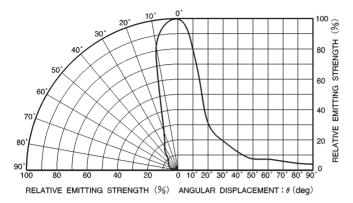


Fig. 6 Directional pattern